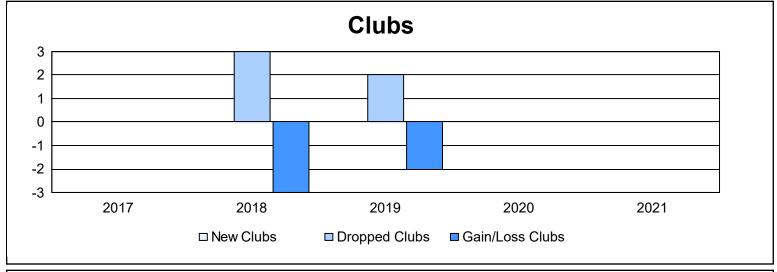
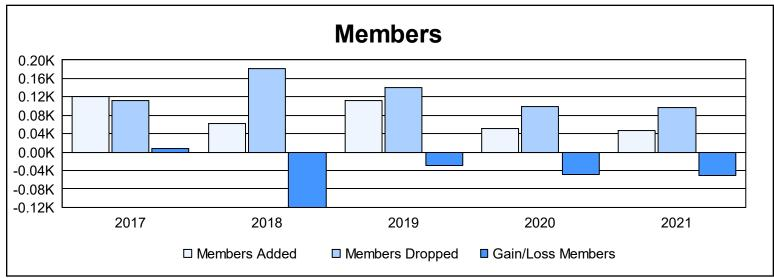
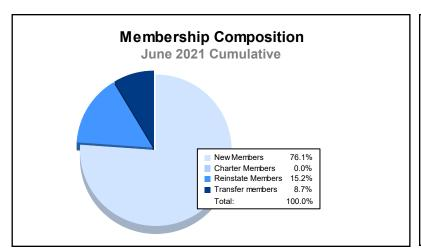
District 1 F

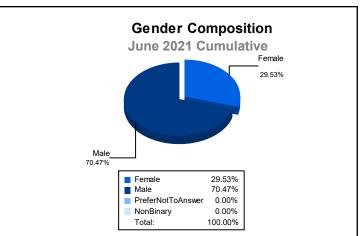
As of June 2021 Cumulative

Year	New Clubs	Dropped Clubs	Gain/ Loss Clubs	New Members	Charter Members	Reinstate Members	Transfer Members	Total Member Added	Total Members Dropped	Gain/ Loss Members
2016-2017	0	0	0	114	0	3	3	120	112	8
2017-2018	0	3	-3	43	0	10	8	61	181	-120
2018-2019	0	2	-2	77	10	5	19	111	140	-29
2019-2020	0	0	0	43	1	2	6	52	100	-48
2020-2021	0	0	0	35	0	7	4	46	96	-50
Average	0	1	-1	62	2	5	8	78	126	-48









MBR0065 Page 2 of 2 8/17/2021 9:40:21AM